

Wiremold®Meeting Rooms Solutions – Transition Channel

Installation Instructions No: 1 010 884R1 - 09/12

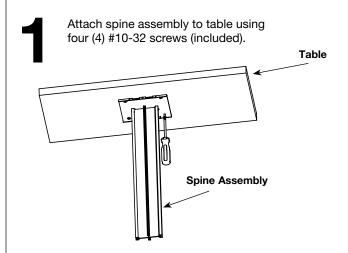
Catalog Number(s): MRTC

Country of Origin: Made in U.S.

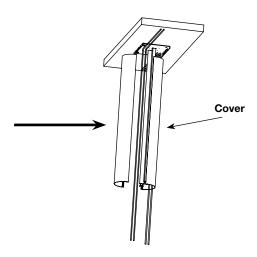
• READ ALL INSTRUCTIONS BEFORE BEGINNING

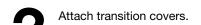
Legrand/Wiremold electrical systems conform to and should be properly grounded in compliance with requirements of the current National Electrical Code or codes administered by local authorities.

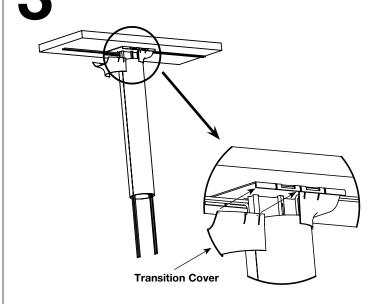
All electrical products may present a possible shock or fire hazard if improperly installed or used. Legrand/Wiremold electrical products may bear the mark of a Nationally Recognized Testing Laboratory and should be installed in conformance with current local and/or the National Electrical Code.



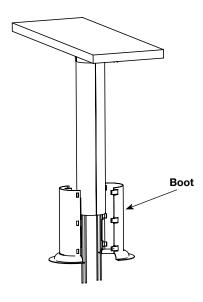
Snap covers to spine around cables.







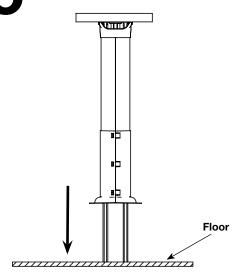
Snap boot halves together around channel.

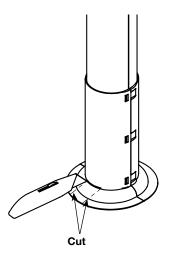


The boot slides down to the floor.



To egress cables from boot, cut with utility knife on the two indicated lines.





Installation Instructions No: 1 010 884R1 0912

60 Woodlawn Street West Hartford, CT 06110 1.877.BY.LEGRAND (295.3472) www.legrand.us

> 570 Applewood Crescent Vaughan, ONT L4K 4B4 905.738.919 5 www.legrand.ca



Wiremold

60 Street West Hartford, CT 06110 1.800.621.0049

